Severe Weather Evacuation Guidelines for Black Engineering

Black Engineering Weather Coordinator:
Krista Briley
Room 3004 Black
kbriley@iastate.edu
294-0127

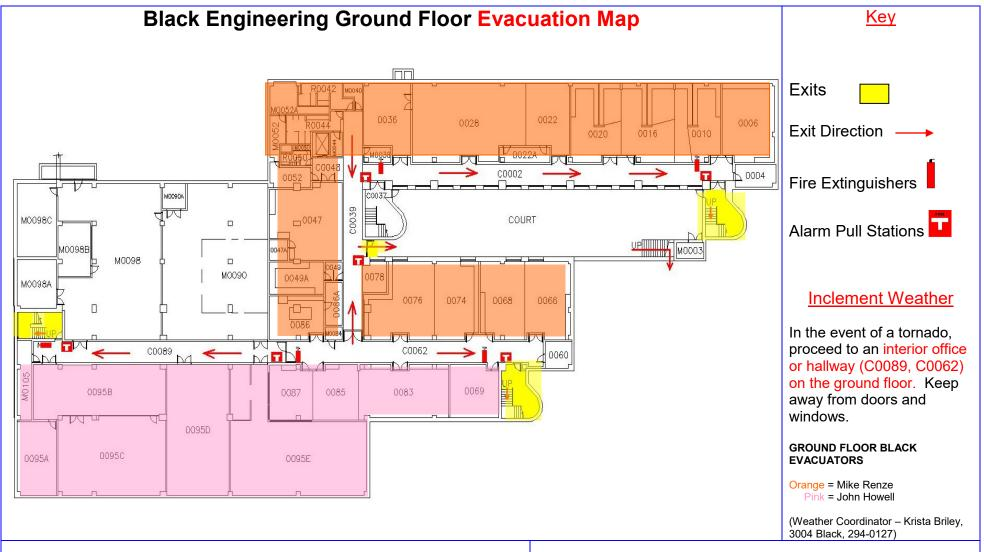
Attached is the severe weather evacuation plan for Black Engineering.

The ground floor hallway on the south side of the building (outside of Rooms 0066-0095 Black) has been designated as the meeting place for occupants of Black – NOTE: if there is a large crowd we can go into 0086 Black and some of the ME interior rooms along that hallway. When there is a severe weather alert the weather coordinator will e-mail and call the severe weather assistants. In turn, they will alert all people in Black according to the designated area as color coded on the attached.

Black Engineering Severe Weather Assistants

Name	Color	Room Numbers
Aaron Jordan 294-7247 ajjordan@iastate.edu	Orange	<u>First Floor</u> – 1012, 1020, 1026, 1028, 1034, R1042, R1044
Mike Renze 515-450-3775 mdrenze@iastate.edu	Orange	Ground Floor – 0006, 0010, 0016, 0020, 0022, 0028, 0036, R0042, R0044, 0047, 0049, 0086, 0076, 0074, 0068, 0066
John Howell 294-5534 jlhowell@iastate.edu	Pink	Ground Floor - 0095A, B, C, D, E, 0087, 0086, 0083, 0069
Matt Janowicz 294-5271 mejano@iastate.edu	Green	<u>First Floor</u> - 1070, 1072, 1076, 1086, 1092, 1098, 1095, 1091, 1077, 1071
Sawyer Krotz 294-0022 cptkrotz@iastate.edu	Blue	<u>First Floor</u> – 1043, 1049, 1051, M1054, 1056, 1055, 1057, 1059, 1104 A, B, 1103-1, 1103, 1121, 1119, 1120, 1117, 1118, 1115, 1116
Brianna Enearl 294-1423 benearl@iastate.edu	Blue	Second Floor – 2004, 2006, 2008, 2010, 2012, 2014, 2016, 2018, 2020, 2022, 2024, 2026, 2028, 2030, 2032, 2034, 2036, 2038
Katie Lott 294-0856 klott@iastate.edu	Purple	<u>Second Floor</u> – 2011, 2017, 2019, 2021, 2025, 2033, 2035, R2042, R2044, M2052, 2043, 2077
Nate Jensen 294-9415 njensen@iastate.edu	Green	<u>Second Floor</u> – 2086, 2088, 2090, 2094, 2096, 2098, 2100, 2102, 2104

Joel Buehler 294-7269 jbuehler@iastate.edu	Yellow	<u>Second Floor</u> – 2062, 2064, 2066, 2068, 2070, 2072, 2074, 2076, 2078, 2080, 2071, 2073, 2079, 2081, 2095, 2103, R2109, R 2111
Krista Briley 294-0127 kbriley@iastate.edu	Green	Third Floor – 3004, 3006, 3010, 3012, 3014, 3016, 3018, 3020, 3022, 3024, 3026, 3028, 3030, 3032, 3034, 3036, 3038, R3042, R3044, M3052, 3035, 3033, 3031, 3029, 3027, 3025, 3023, 3021, 3019, 3017, 3015, 3013, 3011, 3009

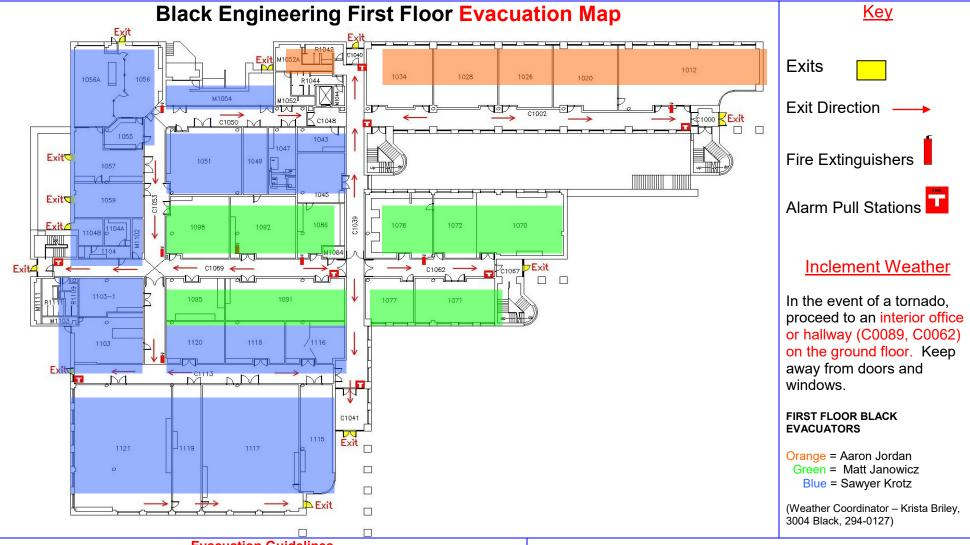


Evacuation Guidelines

- In case of fire or other emergency requiring evacuation, activate the nearest fire alarm pull station.
- Exit in a calm and orderly fashion. Once you have evacuated to a safe location, immediately call 911.
- Assist injured personnel, if time permits, and make sure all doors are closed and hazardous work operations are shut down as you exit the building.
- Help any physically impaired individuals in need of assistance.

Safety Guidelines

- Familiarize yourself with the location of exits, alarm pull stations, and fire extinguishers.
- Attempt to control a fire yourself with a fire extinguisher only when the fire is small and you have been trained.
- Keep fire doors closed to prevent the spread of smoke and fire.

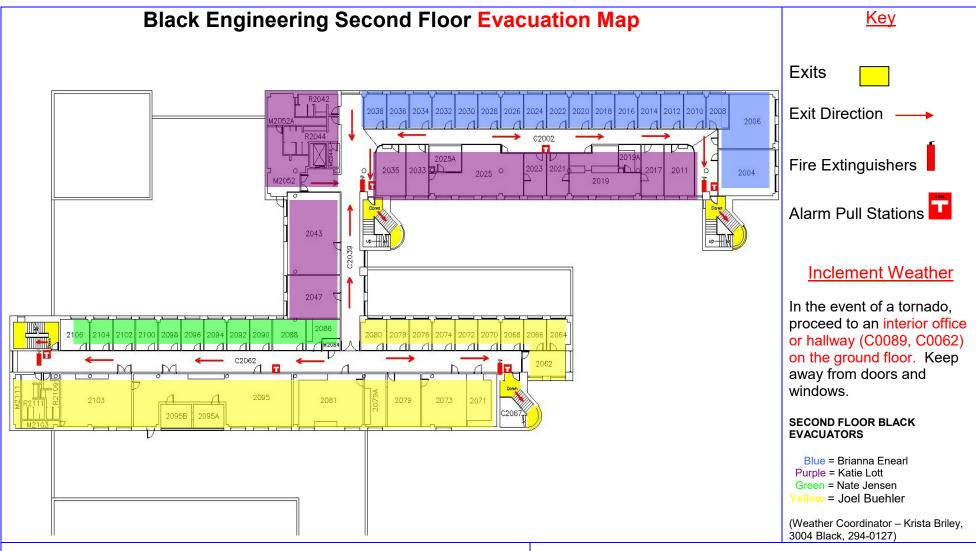


Evacuation Guidelines

- In case of fire or other emergency requiring evacuation, activate the nearest fire alarm pull station.
- Exit in a calm and orderly fashion. Once you have evacuated to a safe location, immediately call 911.
- Assist injured personnel, if time permits, and make sure all doors are closed and hazardous work operations are shut down as you exit the building.
- Help any physically impaired individuals in need of assistance.

Safety Guidelines

- Familiarize yourself with the location of exits, alarm pull stations, and fire extinguishers.
- Attempt to control a fire yourself with a fire extinguisher only when the fire is small and you have been trained.
- Keep fire doors closed to prevent the spread of smoke and fire.



Evacuation Guidelines

- In case of fire or other emergency requiring evacuation, activate the nearest fire alarm pull station.
- Exit in a calm and orderly fashion. Once you have evacuated to a safe location, immediately call 911.
- Assist injured personnel, if time permits, and make sure all doors are closed and hazardous work operations are shut down as you exit the building.
- Help any physically impaired individuals in need of assistance.

Safety Guidelines

- Familiarize yourself with the location of exits, alarm pull stations, and fire extinguishers.
- Attempt to control a fire yourself with a fire extinguisher only when the fire is small and you have been trained.
- Keep fire doors closed to prevent the spread of smoke and fire.

Black Engineering Third Floor Evacuation Map Exits Exit Direction 3038 3034 3030 3024 3022 3020 3018 3016 3014 3026 3006 Fire Extinguishers 03002 Alarm Pull Stations 3004 3033 3031 3029 3027 3025 3023 3021 3019 3017 **Inclement Weather** C3037 In the event of a tornado. proceed to an interior office or hallway (C0089, C0062) on the ground floor. Keep away from doors and windows. THIRD FLOOR BLACK **EVACUATORS**

Evacuation Guidelines

- In case of fire or other emergency requiring evacuation, activate the nearest fire alarm pull station.
- Exit in a calm and orderly fashion. Once you have evacuated to a safe location, immediately call 911.
- Assist injured personnel, if time permits, and make sure all doors are closed and hazardous work operations are shut down as you exit the building.
- Help any physically impaired individuals in need of assistance.

Safety Guidelines

Green = Krista Brilev

3004 Black. 294-0127)

(Weather Coordinator - Krista Briley,

Key

- Familiarize yourself with the location of exits, alarm pull stations, and fire extinguishers.
- Attempt to control a fire yourself with a fire extinguisher only when the fire is small and you have been trained.
- Keep fire doors closed to prevent the spread of smoke and fire.